

Taiwan Mobile Co., Ltd.

1

2Q15 Results Summary

July 30, 2015



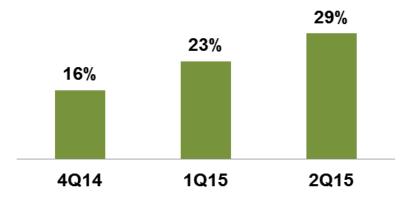
The information contained in this presentation, including all forwardlooking information, is subject to change without notice, whether as a result of new information, future events or otherwise, and Taiwan Mobile Co., Ltd. (the "Company") undertakes no obligation to update or revise the information contained in this presentation. No representation or warranty, either expressed or implied, is provided in relation to the accuracy, completeness or reliability of the information contained herein, nor is the information intended to be a complete statement of the Company, markets or developments referred to in this presentation.

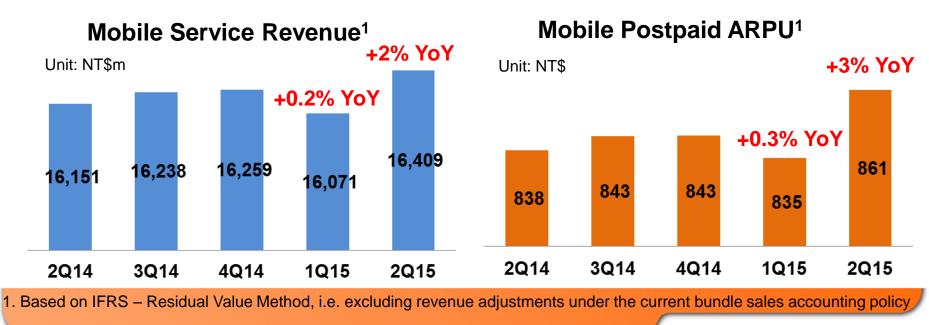


Business Overview



4G Postpaid Penetration Rate







Steady Growth in the CATV Business

2Q15	Sub base YoY growth	ARPU
Analogue TV	1%	\$493
Cable Internet	6%	\$545
DTV	22%	\$133

	Blended ARPU *	\$812	+2% YoY
--	----------------	-------	---------

* Calculation based on total cable TV revenue excluding content agency revenue



MOMO (Unit: NT\$bn)	2Q15	2Q14	ΥοΥ
Total Revenue	6.20	5.62	10%
- Online Shopping	4.10	3.52	16%
- TV Home Shopping & Others	2.10	2.10	0%

EBITDA	0.30	0.40	-24%
EBITDA margin	4.9%	7.1%	-2.2ppts



Financial Overview



Results Summary

NT\$mn	Amount	QoQ	YoY	% of 2Q Forecast	1H15
Revenue	28,327	-5%	5%	93%	58,044
Cost	(19,056)	-9%	10%	91%	(40,036)
Operating expense	(4,323)	-2%	3%	90%	(8,719)
Operating income	4,948	14%	-8%	102%	9,289
Net non-oper. items	(117)	-40%	-41%	17%	(312)
Income before tax	4,831	17%	-7%	116%	8,977
Net income	3,947	4%	-5%	121%	7,760
EPS (NT\$)	1.45	4%	-6%	124%	2.85
EBITDA	8,313	9%	2%	101%	15,907
EBITDA margin	29.35%				27.40%



Performance by Business

	Revenue				EBITDA			
NT\$bn	Telecom	CATV	momo	Total	Telecom	CATV	momo	Total
2Q15	20.48	1.63	6.20	28.33	7.05	0.89	0.30	8.31
% of total	72%	6%	22%	100%	85%	11%	4%	100%
2Q15 YoY	4%	3%	10%	5%	3%	4%	-24%	2%
1Q15 YoY	6%	3%	11%	7%	-4%	3%	4%	-2%

Note: The combined total of telecom, CATV and momo does not equal the consolidated total of each account due to other revenue and minor adjustments / eliminations.



Balance Sheet Analysis

NT\$bn	2Q15	1Q15	2Q14		2Q15	1Q15	2Q14
Total Assets	156.51	157.23	143.08	Liabilities	98.53	87.10	89.72
Current Assets	32.15	33.29	26.81	Current Liabilities	69.51	56.12	55.39
- Cash & Cash Equivalents	8.79	8.22	6.00	- ST Debts	31.25	30.99	15.88
- Accounts Receivable	15.28	15.03	14.33	- Other Current Liabilities	38.26	25.13	39.51
- Inventories	2.92	3.25	3.06	Non-Current Liabilities	29.02	30.98	34.33
- Other Current Assets	5.16	6.79	3.42	- Long-Term Borrowings	23.44	25.42	29.08
Non-current Assets	124.36	123.94	116.28	- Other Non-current Liabilities	5.58	5.55	5.25
- Long-term Investment	5.18	4.77	2.57				
- Property and Equipment	48.05	47.18	45.27				
- Concession	41.71	42.30	39.70	Shareholders' Equity	57.98	70.13	53.36
- Other Non-current Assets	29.42	29.69	28.73	- Paid-in Capital	34.21	34.21	34.21
				- Capital Surplus	14.72	14.72	12.48
	2Q15	1Q15	2Q14	- Legal Reserve	23.04	21.54	21.54
Current Ratio	46%	59%	48%	- Un-appropriated Earnings	2.77	4.83	4.83
Net Debt to Equity	79%	69%	73%	- Treasury Shares	(29.72)	(29.72)	(31.08)
Net Debt to EBITDA (x)	1.40	1.47	1.22	- Non-controlling Interest	5.80	6.36	2.96
ROE (annualized)	30%	24%	33%	- Retained Earnings & Others*	7.17	18.20	8.43

* Including accumulated profits and other equity items



Cash Flow Analysis

NT\$bn	2Q15	1Q15	2Q14
Operating Cash Flow	5.44	5.38	6.68
Investing Cash Flow	(2.30)	(6.68)	(4.79)
Financing Cash Flow	(2.56)	1.62	(4.07)

NT\$bn	2Q15	1Q15	2Q14
Cash CAPEX	3.57	3.29	4.78
Free Cash Flow	1.87	2.09	1.90

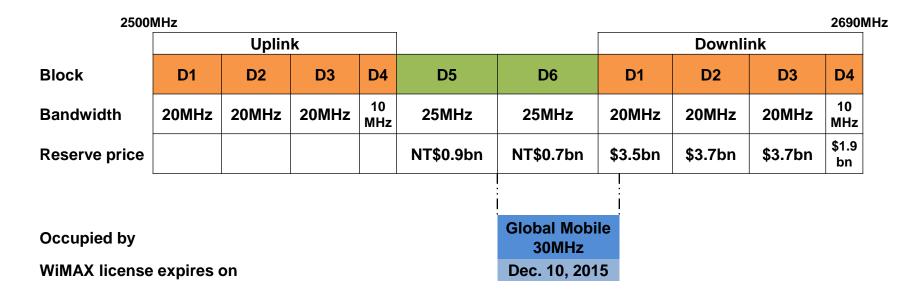


Event Updates



2.6GHz Spectrum Auction

NCC scheduled a 2.5 / 2.6GHz spectrum auction in mid-to-late October 2015 to release a total bandwidth of 190MHz split into four paired and two unpaired spectrum blocks with an aggregate reserve price of NT\$14.4bn. TWM's board today (July 30, 2015) resolved to participate in the aforementioned auction.





THSR to Buy Back Its Preferred Shares

Taiwan High Speed Rail (THSR) announced on July 6, 2015 to buy back and cancel its issued preferred shares. Accordingly, TCC Investment, TWM's 100%-owned subsidiary, expects to receive NT\$500mn from its investment in THSR at cost.

New Mobile Rate Plans

Launched two new 4G rate plans, 298 and 698, offering a respective fixed 1.5GB and 5GB data allowance per month plus the choice of one value-added service from online books, music, and videos, to target the lower-end segment.



Event Updates

Awards and Recognition

- Ranked within top 5 percent of listed companies in the first Corporate Governance Evaluation conducted jointly by the Taiwan Stock Exchange and Taipei Exchange (GreTai Securities Market)
- Received the "Corporate Social Responsibility Award" in the category of service and telecom industries from *Global Views Monthly*, the sole recipient from the telecom field.





Deeper 4G penetration has enabled us to record a historical high postpaid ARPU and consolidated EBITDA. Should tiered-pricing be implemented, it will pave the way for a brighter industry outlook. We expect the growth momentum to continue and endeavor to deliver stronger shareholder value.



